

CT-17-700

Highly compact, high-speed, electrically driven radial turbo compressor for the circulation and compression of various gases and refrigerants.

- Lowest ratio of volume and weight versus pressure and mass flow due to highest speeds
- Aerodynamic and electromagnetic optimization for highest total efficiency
- High-speed ball bearings, permanent lubrication
- Compatible to converters CC-230-3500/CC-100-1000/CC-120-1000
- Integrated temperature measurement for overload protection

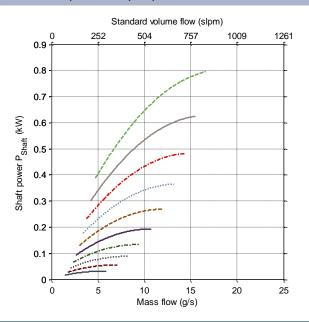


Specifications turbo compressor	ecifications turbo compressor	
Maximum pressure ratio	1.7	
Maximum mass flow	16 g/s	
Maximum isentropic overall efficiency ¹	63%	
Rated power	700 W	
Rated speed	280,000 rpm	
Weight	600 g	

Compressor maps: overpressure operation

Pressure ratio versus mass flow Standard volume flow (slpm) 504 757 1009 1261 800 18 100 krpm 120 krpm 1.7 ----- 140 krpm 160 krpm 1.6 180 krpm 200 krpm Pressure ratio ∏ (-) difference ∆ p 220 krpm 240 krpm 1.4 260 krpm 280 krpm -300 Pressure 1.3 1.2 100 1.1 Mass flow (g/s)

Compressor input power versus mass flow

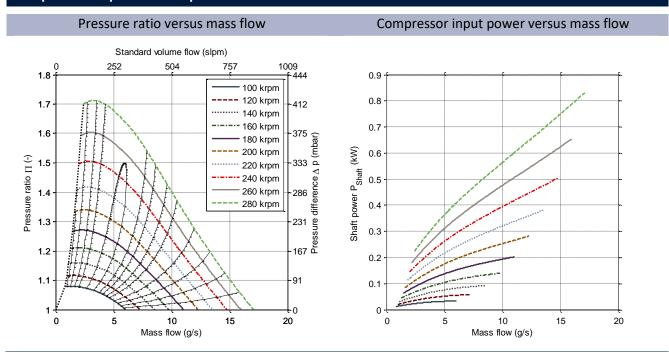


All rights reserved. All information in this document is based on Celeroton's best knowledge and is not to be considered as a warranty or quality specification. The information given is designed as a guidance and customers are requested to check the suitability and usability of the product in their specific application with consulting Celeroton. The information herein is subject to change without notification.

¹ Isentropic overall efficiency including aerodynamic, motor and bearing efficiency



Compressor maps: vacuum operation



Order codes: CT-17-700.Bxx.Wxx

Bearing options Bxx	
B00	Standard ball bearing
B01	Vacuum ball bearing
B99	Custom specific ball bearing (inlet conditions and /
	or gas, etc.)

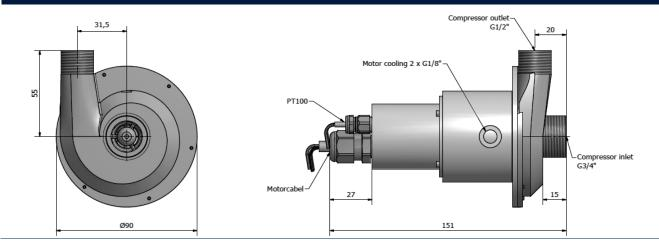
Winding options Wxx	
W01	Standard winding for converter CC-230-3500
W04	Winding for converter CC-100-1000/CC-120-1000

Ordering information	Article number
CT-17-700.B00.W01	4010007
CT-17-700.B00.W04	4010008
CT-17-700.B01.W01	4010009
CT-17-700.B01.W04	4010010
CT-17-700.B00.W01 with CC-230-3500 (110/230 VAC)	4040016
CT-17-700.B01.W01 with CC-230-3500 (110/230 VAC)	4040017
CT-17-700.B00.W04 with CC-120-1000 (40 - 120 VDC)	4040018
CT-17-700.B01.W04 with CC-120-1000 (40 - 120 VDC)	4040019
CT-17-700.B00.W04 with CC-100-1000 (24 - 100 VDC)	4040037
CT-17-700.B01.W04 with CC-100-1000 (24 - 100 VDC)	4040038

All rights reserved. All information in this document is based on Celeroton's best knowledge and is not to be considered as a warranty or quality specification. The information given is designed as a guidance and customers are requested to check the suitability and usability of the product in their specific application with consulting Celeroton. The information herein is subject to change without notification.



Drawing in mm





The specifications and compressor maps in this document for

- an overpressure operation refers to air (ISO 8778) at the inlet of the compressor with: temperature: $T = 20^{\circ}C$, absolute pressure: $p_{in} = 1 \ bar$.
- a vacuum operation refers to air (ISO 8778) at the inlet of the compressor with: temperature: $T = 20^{\circ}C$, and a compressor absolute outlet pressure: $p_{in} = 1 \ bar$.



Depending on custom specific operation conditions such as e.g. gas inlet pressure and temperature, humidity, cooling conditions, the operation in environmental conditions with vibrations and/or depending on the combination of the compressor and the corresponding Celeroton converter, the compressor maps shown in this document may be different or may have additional limitations.

For technical details and further information, please refer to the user manual or contact Celeroton directly.

Celeroton AG | Industriestrasse 22 | 8604 Volketswil | Switzerland T: +41 44 250 52 20 | F: +41 44 250 52 29 | info@celeroton.com

All rights reserved. All information in this document is based on Celeroton's best knowledge and is not to be considered as a warranty or quality specification. The information given is designed as a guidance and customers are requested to check the suitability and usability of the product in their specific application with consulting Celeroton. The information herein is subject to change without notification.